UC-PD2 2ch USB Power Delivery Charger



Instruction Manual

Thank you for purchasing the UC-PD2. This UC-PD2 is the charger which supports USB PD (Power Delivery) function. We strongly recommend reading this Instruction Manual on how to best use the UC-PD2. Please keep this manual for your reference. If you have any additional questions, please contact your local IDX office listed at the end of this manual.

WARNING

May cause sudden serious injury and death

- Do not connect to an AC power source that exceeds the voltage specification stated on the unit.
- Use only with the compatible batteries listed in this manual.
- Do not short the contact pins with any metal object.
- Do not carry or store with metal equipment.
- Do not immerse in water.
- Do not attempt to open the outer casing or break apart.
- Do not subject the unit to extreme physical impact or pressure, or place any object across the terminals that could cause it to short.
- Do not attempt to use if damaged.
- Protect the power cord from any damage.
- Please don't use the charger which has damages on the cable and connector is deformed.

Features

- IDX Lithium-ion batteries equipped with USB PD can be charged.
- Equipped with two USB-C ports, supporting USB PD standards up to 100W single port and up to 65W dual port. The output voltage is automatically switched by connecting the battery. The maximum output when charging the battery depends on the USB PD input specifications on the battery side.
- Equipped with two USB-A ports, it can supply up to 18W single port and up to 10W dual port at the same time. It can be used for portable devices powered by USB
- AC plug can be folded and stored.
- POWER LED lights when connecting the AC plug to the outlet.

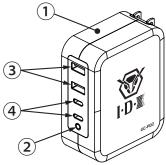
May cause sudden serious injury and death

- Use the approved power cord / appliance connector / plug conforming to the proper ratings (voltage, ampere) and safety regulations of each country if applicable.
- Keep the unit away form excessively dry hot or humid environments.
- Stop charging immediately if the charging does not complete within the designated time.
- In case of abnormal smell, leak, color change or case deformity during use, turn the power off and unplug the cable from the socket to avoid possible injury.
- Do not carry the charger while the battery is attached.
- Do not charge the battery while the battery is used with equipments.
- \bullet Do not charge the battery while the battery is charged from
- other charger.

Specifications

- Recommended batteries : IDX V-Mount Lithium Ion batteries equipped with USB PD
- Input voltage:AC100V~240V 50 / 60Hz Automatic
- Output voltage:
- USB-C port: DC5V/3A, DC9V/3A, DC12V/3A, DC15V/3A, DC20V/5A (MAX100W) USB-A port: Single port: DC5V/3A, DC9V/2A, DC12V/1.5A Dual port: DC5V/2A + DC5V/2A
- DC Connector : USB Type-C 2port / USB Type-A 2port
- \bullet Operating temperature :0 \sim 25°C / 32 \sim 77°F
- ullet Operating humidity:5% \sim 80% RH
- Protection circuit : Over-voltage, Over-current, Short circuit
- Dimensions: approx. 69 (W) × 87 (H) × 32 (D)mm
 - approx. 2.71 (W) × 3.42 (H) × 1.26 (D) inches
- The attached USB Type-C cable 5A length : approx. 1.5m approx. 59inches • Weight : approx. 290g / 0.64lbs
- Charge time standard: For the latest charging time information, please visit our website (https://idxtek.com/pages/charging-times)

Location and Function of Parts

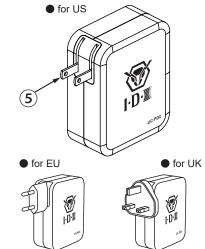


1 Body

2 Power LED

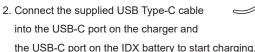
5 AC plug

③ USB-A connector ×2④ USB-C connector ×2



Operating Instructions

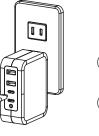
- 1. Connect the AC plug to the outlet.
 - $\underline{\text{(I)}}$ Waring : Use in a flat surface only.
 - * The shape of the AC plugs varies by region



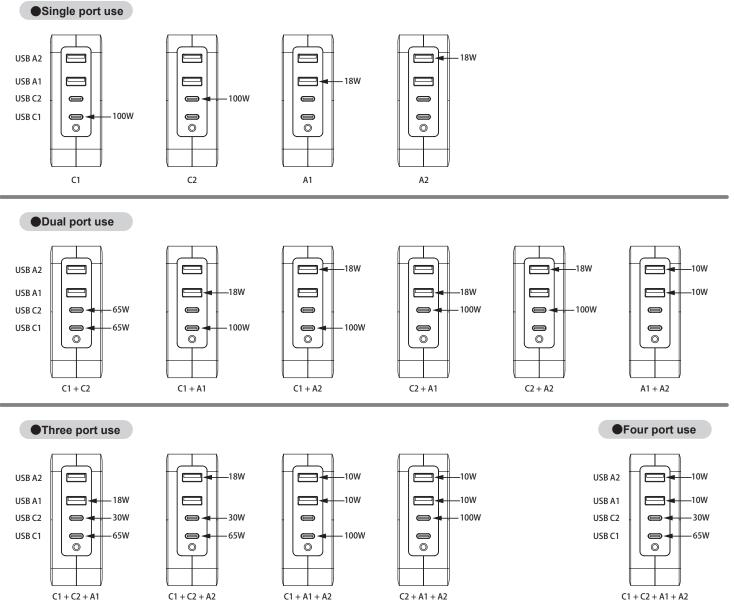
ane USD-C port on the IDA battery to start charging.

Confirm the IDX battery LED indicator is lit up when charging.

3. Remove the connector after charging.



Charging power specification on 4 ports (The power in the figure shows the maximum value)



* When using 3 or more ports with 2 USB-C ports in use, the maximum USB C1 is 65W and the maximum USB C2 is 30W.

A Caution

- When using this product, the surface of the main body may become hot. This product is designed for indoor use. Use within the recommended room temperature. Expected to be hot when charging two IDX batteries with the USB-C port.
- This product is designed to dispense heat from the casing. Use on a flat surface well ventilated.
- This product meets the applicable safety standards. It can be used without problems even if the charger becomes hot.
- Charging with USB Power Delivery requires to connect the equipment which supports USB Power Delivery.
- The output voltage is switched automatically when connecting the battery.
- Depending on the condition of the connected battery it may not be charged with the maximum power, this is not a malfunction.
- Please use the USB Type-C cable included. It is compatible with the USB PD standard and can be charged up to 100W (Single charging).
- When charging with a USB Type-A port at a maximum output of 18W. Please use a cable appropriate for this power level.
- Please insert the USB-C connector firmly. Charging starts automatically once plugged in.
- Please check the charging status by pressing LED check button on the connected battery.
- Not all products equipped with USB can be charged with this charger.

Compensation for recorded content

• Recorded content cannot be compensated for if recording or playback is disabled due to a malfunction of the battery pack or other devices.